JIJI CYCLE SYMBOLIC





$$\frac{3}{6}$$
 + $\left\{ -\right\} !$

Which creature

is at

$$\frac{6}{2} - \frac{2}{2}$$
?

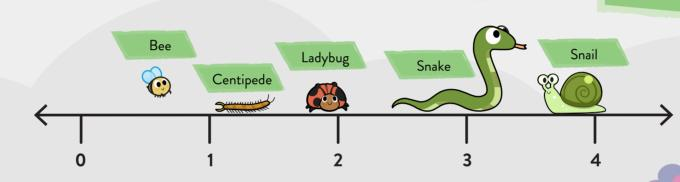
I spy a centipede at...

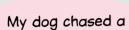




I see a snail at...







at
$$\frac{8}{4} + \frac{7}{4}$$



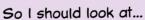
I'm allergic to

So keep me away from

$$\frac{5}{4} - \frac{2}{4}$$



I love



$$\frac{4}{3} + \frac{4}{3}$$



Which creature is your favorite?

How would you get to them from $\frac{4}{3}$?